RP01259

Leader in Biomolecular Solutions for Life Science

# **Recombinant SARS-CoV-2 Spike S1 Protein**



Catalog No.: RP01259 Recombinant

## Sequence Information

Gene ID Swiss Prot Species SARS-CoV-2 43740568

Tags

C-hFc&His

#### Synonyms

Envelope;SARS-CoV-2 Spike RBD (N501Y);Spike;Spike ECD;Spike RBD;Spike S1;Spike S2;Spike S2 ECD;S1-RBD protein;NCP-CoV RBD Protein;novel coronavirus RBD Protein;2019-nCoV RBD Protein;S glycoprotein Subunit1 RBD Protein

## **Product Information**

Source HEK293 cells

**Purification** > 90% by SDS-

PAGE.

## Endotoxin

< 0.1 EU/µg of the protein by LAL method.

#### Formulation

Lyophilized from a 0.22 µm filtered solution of PBS, pH 7.4. or Supplied as a 0.22 µm filtered solution in PBS, pH 7.4.Contact us for customized product form or formulation.

#### Reconstitution

Centrifuge the vial before opening. Reconstitute to a concentration of 0.1-0.5 mg/mL in sterile distilled water. Avoid votex or vigorously pipetting the protein. For long term storage, it is recommended to add a carrier protein or stablizer (e.g. 0.1% BSA, 5% HSA, 10% FBS or 5% Trehalose), and aliquot the reconstituted protein solution to minimize free-thaw cycles.

## Contact

€

## Background

The spike protein (S) of coronavirus (CoV) attaches the virus to its cellular receptor, angiotensin-converting enzyme 2 (ACE2). A defined receptor-binding domain (RBD) on S mediates thisinteraction. The S protein plays key parts in the induction of neutralizing-antibody and T-cellresponses, as well as protective immunity.

## **Basic Information**

#### Description

Recombinant SARS-CoV-2(2019-nCoV) Spike S1 Protein is produced by HEK293 cells expression system. The target protein is expressed with sequence (Val11-Arg682) of SARS-COV-2(2019-nCoV) Spike S1 (Accession #YP 009724390.1) fused with an Fc, 6×His tag at the C-terminus.


### **Bio-Activity**

1. Measured by its binding ability in a functional ELISA. Immobilized Recombinant Human ACE2 at 2 µg/mL (100 µL/well) can bind Recombinant SARS-CoV-2 Spike S1, the EC<sub>50</sub> of SARS-COV-2 Spike S1 is 6.79 ng/mL.|2.Immobilized Human ACE2 on COOH Chip can bind SARS-COV-2 Spike S1 with an affinity constant of 90.8 nM as determined in a SPR assay (Nicoya OpenSPR).

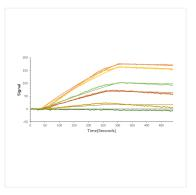
#### Storage

Store the lyophilized protein at -20°C to -80 °C for long term. <br/>br/>After reconstitution, the protein solution is stable at -20 °C for 3 months, at 2-8 °C for up to 1 week. < br/>or This product is stable at  $\leq$  -70°C for up to 6 months from the date of receipt. <br/>
For optimal storage, aliquot into smaller quantities after centrifugation and store at recommended temperature.

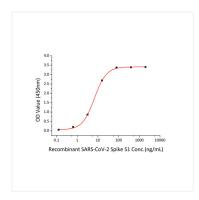
Avoid repeated freeze/thaw cycles.



Recombinant SARS-CoV-2 Spike S1 Protein was determined by SDS-PAGE with Coomassie Blue, showing a band at 130-160 kDa.



Immobilized Human ACE2 on COOH Chip, can bind SARS-COV-2 Spike S1 with an affinity constant of 90.8 nM as determined in a SPR assay (Nicoya OpenSPR).



Immobilized Recombinant Human ACE2 at 2µg/mL (100 µL/well) can bind Recombinant SARS-COV-2 Spike S1,the EC<sub>50</sub> of SARS-COV-2 Spike S1 is 6.79 ng/mL.